

## 2024 NASP® National, Open & Championship Tournament Rules

South Carolina State Archery in The Schools Tournament March 26-28, 2024, (TBA)

Elementary and any team shooting up on the 26th, Highschool 27th, Middle School 28th

Registration dates & hotel information will be posted at <a href="www.naspschools.org">www.naspschools.org</a> under events. NASP® Western National: April 26 - 27, 2024, Mountain America Center, Sandy, Utah NASP® Eastern National: May 9 - 11, 2024, Kentucky Fair and Expo. Center, Louisville, KY NASP® Open Championship: June 6 - 8, 2024, Ocean Center, Daytona Beach, Florida

## The Archery Way Competing with Honesty and Integrity

As archers, we strive to shoot our best while competing with integrity. Honesty is an expectation, sportsmanship and composure, an obligation. We encourage others and understand our responsibility to self-officiate and protect the field with an overall goal of bringing the archery way into everyday life.

#### Contents

1.	NAS	ASP® Participation	3
		officials reserve the right to make on site determination of any situation not covered by these rules. NASI	
1.	.1.	Definition of NASP® School:	3
1	.2.	In School Requirement:	3
1	.3.	Divisions within NASP® Schools:	4
1	.4.	Homeschool:	4
1	.5.	Eligible Grades:	4
1.	.6.	Number of Archers Per Team:	4
1	.7.	Single Gender School:	4
1.	.8.	Small School:	

2.	NA	SP® Eastern and Western National Tournaments; Open and Championship Tournament Registration Protocols	5	
3.	Equ	Equipment		
	3.3.	Bows	6	
	3.4.	Arrows	8	
;	3.5.	Accessories	8	
4.	Co	mpetitive Format	9	
	4.1.	Range Set-Up	9	
	4.2.	Whistle Signals	10	
	4.3.	Arrow Handling and Movement About the Range	10	
	4.4.	Order of Shooting	11	
	4.5.	Coaching	11	
5.	Sco	oring	12	
6.	Tie	s Breakers	13	
	6.1.	Individual Ties	13	
	6.2.	Team Ties	13	
7.	Dre	ess Code:	14	
8.	Spo	ortsmanship	14	
9.	Pro	otest Procedure	14	
10.	Ind	lividual Scholarship Shoot-Off:	15	
11.	Nat	tional level awards:	15	
12.	NA	SP® All-American Academic Team:	15	

### **NASP® TOURNAMENT SANCTIONED RULES & PROTOCOLS**

The National Archery in the Schools Program (NASP®) National Rules are the governing rules for the Western and Eastern National and Open Championship tournaments. NASP® states within the United States and other NASP® countries have the freedom to manage their programs within these rules. Although the NASP® National Rules are the minimum guide for states and countries to follow when conducting NASP® tournaments, each state or country may add to or increase the NASP® rules to fit local requirements. Standard safety protocols and operating principals create a familiar field for NASP® students, so they are prepared and understand what is expected at each NASP® event. This document is the National Rules modified to be specific for the South Carolina Archery in the Schools Program. These rules apply to all South Carolina NASP tournaments, including all South Carolina Qualifiers and the South Carolina State Championship.

NASP® relies heavily on Coordinators that manage the program within their respective jurisdictions and will continue to do so for determining eligibility of all schools within their jurisdictions under these rules.

**New for 2024:** Except for inconsequential language edits, rule changes are in yellow highlights and South Carolina specific rules are highlighted in red.

 The NASP® logo is a registered trademark and may only be used on t-shirts, banners, or any other items, with written permission from NASP®.

**Special Note Concerning Distance Learning:** The school of *enrollment* determines a students' NASP® school. If schools are allowing students to participate in distance learning through on-line education to maintain their progress and grades, those students are still members of the school in which they are enrolled.

1. NASP® Participation - All State, Provincial, and National Tournaments/Championships

To maximize the number of students who will discover their aptitude and interest for archery, NASP® is an in-school program. NASP® emphasizes team participation to maximize the number of students who will participate and to promote positive social interaction among students and faculty.

NASP® officials reserve the right to make on-site determination of any situation not covered by these rules. NASP® officials' decisions are final.

- 1.1. **Definition of NASP® School:** A NASP® school is one that adheres to the training, equipment, safety requirements and protocols followed by NASP®. *NASP®* safety protocols must be followed by all NASP® schools and teams to preserve the experience for current and future students. . Only South Carolina residents with a valid South Carolina address may participate in the South Carolina Archery in the Schools Programs
  - 1.1.1. School lessons must be presented by NASP® certified faculty or volunteers.
    - 1.1.2. At least one coach of the team must be NASP® certified.
  - 1.1.3. Only NASP® certified teachers or coaches may register student archers for tournaments.
  - 1.1.4. Equipment requirements and range protocols must be followed.
    - 1.1.4.1. Only the standard Genesis™ bow & Easton 1820 arrows may be used during NASP® class or on a NASP® range.
    - 1.1.4.2. NASP® range specifications and design must follow training provided in the NASP® Basic Archery Instructor's course.
    - 1.1.4.3. Failure to follow these protocols will make the school ineligible to participate in NASP® tournaments. Failure to follow safety protocols such as bows, arrows, and curtain use, may also result in decertification of the NASP® certified teacher or coach.
- 1.2. In School Requirement: Every archer must attend a school that conducts NASP® lessons during normal school hours.
  - 1.2.1. NASP® lessons must be conducted as part of the in-school curriculum, a minimum of 10 hours per school, per year.
  - 1.2.2. In-school lessons are the priority in NASP®. Ideally these lessons should be thorough enough for the students to enjoy a safe and motivational experience.
  - 1.2.3. Classroom lessons must include at least the following subject material.
    - 1.2.3.1. Determining eye dominance.
    - 1.2.3.2. Stringbow® used to teach Eleven Steps to Archery Success®
    - 1.2.3.3. Safety Orientation and shooting of bows and arrows on a NASP® range.
  - 1.2.4. Examples of how this might occur include:

- 1.2.4.1. At least 10, different archery classes of 1 hour each daily for 2 weeks, twice weekly for 5 weeks, etc. 1.2.4.2. 5 classes per day of 1-hour each, for 2 different days.
- 1.2.5. When a school agrees to meet, meets, or exceeds this minimum each school year, even if not every student in the school takes the archery class, EVERY student in the school is considered eligible for NASP® tournaments. It is expected that even those who do not take the in-school instruction, will be provided safety and shooting form instruction if they join the FOLLOW-UP archery club or team before they attend a NASP® tournament.
- 1.2.6. Prior to participating in any NASP® competitions during a school year, the head coach for a school's team (or other coaches associated with the school for tournament purposes) will be required to log in to the School Manager for the school. This coach will be required to acknowledge that they understand the in-school teaching requirement and commit to making sure that the requirement is met.
- 1.2.7. After-school-only archery programs or clubs are ineligible.
- 1.3. **Divisions within NASP® Schools:** NASP® divisions are defined as.... Elementary School division, grades 4 and 5; Middle School division, grades 6, 7, and 8; High School division, grades 9, 10, 11, 12. An archer is ineligible to compete for more than two years in the Elementary School Division, no more than three years in the Middle School Division and no more than four years in the High School Division.
- 1.4.
  - 1.4.1. If schools have similar names but are at a separate address such as the 'North Middle School and North Elementary School' even if in the same district, they are separate schools and may not mingle shooters on teams.
    - 1.4.1.1. Except: If elementary grades (4th & 5th) are not in the same school the schools where the two grades are found may combine students to form an elementary school team if both are NASP® schools. Example: this could be a school with K-4 and a school combining with a 5-8 or 5-12 school.
    - 1.4.1.2. Except: If middle school grades (6-8) are not in the same school the schools where the three grades are found may combine students to form a middle school team if both are NASP® schools. Example: this could be a K-6 school combining with a 7-8 or 7-12 school.
    - 1.4.1.3. Except: If high school grades (9-12) are not in the same school the schools where the four grades are found may combine students to form a high school team if both are NASP® schools. Example: this could be a school with 9-10 combining with an 11-12 school.
    - 1.4.1.4. Where divisions are split between schools the enrollment numbers of both schools apply to eligibility of the small school rule.
    - 1.4.1.5. When forming a competitive team for any NASP® division, schools must include grades of enrollment within the division they intend to compete in.
- 1.5. **Homeschool:** A student who is attending homeschool may participate
  - 1.4.1 If the homeschool has enrolled in NASP® and provides in-school NASP® archery lessons, by a NASP® certified instructor, and meets the requirements of section 1.2. above. This also applies to other schools that are without buildings or campuses, such as homeschool groups, on-line or "virtual" schools.
  - 1.4.2 If a homeschooled student receives in-school NASP® lessons by attending classes at a NASP® public or private school, in accordance with sections 1.1. and 1.2., that student must participate for the school where he/she receives NASP® lessons.
- 1.6. **Eligible Grades:** Only students who are in grades 4-12 may participate.
  - 1.6.1. A student at any NASP® school who has graduated early during the current school year may, at the discretion of the school Principal, participate.
  - 1.6.2. A student who no longer attends a NASP® school due to having moved, being promoted, etc. is ineligible to participate until/unless the student's new school joins NASP® and may then only represent their NEW school.
- 1.7. **Number of Archers Per Team:** NASP® archery teams must contain 12-24 students, at least 4 of which must be of the opposite gender.
- 1.8. **Single Gender School:** If a school is single gender school, the school shall compete as a single-gender-only school unless eligible to combine with another school under the small school rule (section 1.8). The coach should contact the State Coordinator for their state to set the single gender indicator for the school. Once set, the team score for the

school/division is determined by summing the top 12 scores for the team with no consideration of gender. Must notify the South Carolina Archery Coordinator of a school's intent to compete as a single-gender school as of January 01, 2024.

- 1.9. NASP® is a school program. If a school administration deems a student unsuited to represent the school, NASP® will abide by the decision.
- 1.10. **Small School:** If a competitive division within a NASP® school (Elementary 4<sup>th</sup> 5<sup>th</sup>, Middle 6<sup>th</sup> 8<sup>th</sup> or High 9<sup>th</sup> 12<sup>th</sup>) has a total student enrollment of less than 150 students, the team for that division may add students from another competitive division within their school or from a competitive division at another NASP® participating school in the same city, or county, or school district. A small school will be allowed to combine to create a SINGLE 12–24-person team. If a small school chooses to have a SINGLE combined team, you must let the State Coordinator know and provide a roster to the State Coordinator prior to January 01, 2024. A letter or email from the principle or head administrator stating the school's intention and the reason for combining or shooting up should be submitted to the state coordinator by January 01, 2024. Any team that combines and qualifies for the SC State Tournament will shoot on the first day of the tournament. If a home school qualifies as a Small School (less than 150 home school students for their division in their county) and chooses to combine to create a single team, all archers must be from the same county. A roster must be provided as well prior to January 01, 2024.
  - 1.10.1. A school can add students from another NASP® participating school only until the total student enrollment of the combined divisions reaches 150 students.
  - 1.10.2. A competitive division within a school with 150 students (or more) enrolled may <u>not</u> add archers to their team from another school or division.
  - 1.10.3. If a student shoots up for a higher division team (as allowed by 1.8. above), that student will be competing for team rank in that older division but retain individual rank according to the archer's actual grade.
  - 1.10.4. Unless utilizing this "small school rule", students may only shoot on a team at the NASP® school they attend (are enrolled in).
  - 1.10.5. A request to "shoot-up" must be submitted in advance to the state/provincial coordinator and must include school enrollment numbers by grade for all schools involved to be approved.
- 1.11. NASP® is a school program. If a school administration deems a student unsuited to represent the school, NASP® will abide by the decision.
- 1.12. If a student archer is disqualified for any reason at a provincial, state, or regional tournament, the student is ineligible to participate in any NASP® competition until such time the student has regained good standing in his or her state or province. The NASP® coordinator would alert the national office of such disqualification.
- 2. NASP® Eastern and Western National Tournaments; Open and Championship Tournament Registration Protocols
  - 2.1. In addition to # 1.1 1.10. above.
  - 2.2. Eastern and Western NASP® Nationals:
    - 2.2.1. Qualification tiers will be established for each event individually.
    - 2.2.2. A qualified team (school/division) may register to participate in one but not both national tournaments.
    - 2.2.3. A qualified individual may register to participate in one but not both national tournaments.
    - 2.2.4. Individual scores from one national event cannot be added to team scores from another national event.
    - 2.2.5. Participation is not guaranteed in either event.
  - 2.3. Substitutions are permitted for these events. Substitutes may be students that did not participate in the state (or national) tournament, but they must meet the criteria defined in section 1.
    - 2.3.1. Individuals must shoot in their actual division for National, Open or Championship unless the school meets the requirements specified in 1.8.
      - 2.3.1.1. If by meeting the requirements of section 1.8. an individual shot in a higher division at the state or provincial tournament the individual may shoot "down" in their actual division for National, Open, and Championship.
    - 2.3.2. If a school sent multiple teams to the state or provincial tournament, they may recombine archers from these teams for nationals. **Not applicable to entire school districts/systems.** South Carolina will allow multiple

teams to participate in the 2023-2024 season. Along with JROTC teams, school teams will be an "A" and "B" team for example or Varsity and Junior Varsity. If a program plans to have multiple teams, a roster must be provided to the State Archery Coordinator prior to January 01.2024. Archers will be required to stay on their assigned team throughout the State Archery Tournament. Teams can combine for Nationals, the Open and Championship Tournaments as stated in rule 2.3.2.and 2.3.3

- 2.3.3. If a school sent multiple teams to the national tournament, they may recombine archers from these teams for the Open and Championship tournaments. Not applicable to entire school districts/systems.
- 2.3.4. If a school sent multiple teams to the national tournament, they may recombine archers from these teams for the Open and Championship tournaments. **Not applicable to entire school districts/systems.**
- 2.4. A school may register as many teams as qualify at their state or provincial tournament IF the state or province in question allows multiple teams from the same school to participate. Archers must be registered by a BAI from where they receive their in-school training for all South Carolina Tournaments.
- 2.5. The NASP® Open and Championship Tournament
  - 2.5.1. Details and information concerning the Open/Championship will be provided later.
  - 2.5.2. Tournament format, registration information, schedule of times and tiers, TBA.
- 3. Equipment Only equipment specified and approved for use in NASP® may be used in tournaments.

NASP® equipment has been selected to be as universal-fit as possible to make administration of the program suitable for in-school teaching. Tournaments follow in-school program design as closely as practical.

- 3.1. At tournament officials' discretion, any bow, arrow, or accessory may be subjected to complete inspection at any time.

  Anyone found using disallowed equipment or modifications will forfeit awards and be disqualified. Disqualification may affect their team's rank.
- 3.2. If after the 10-meter practice end begins an archer is found to be using disallowed equipment, the archer is subject to disqualification.
- 3.3. **Bows:** Archers are expected to bring their own NASP® Genesis™ bows.
  - 3.3.1. Only the stock (original) unmodified Genesis™ bow approved for NASP® may be used, except for allowances described below.
  - 3.3.2. When called by the announcer archers will place bows on the provided racks for inspection. Once inspected, the bow must remain on the range unless a repair is needed and approved by a lane official.
  - 3.3.3. The Genesis™ Mini, Pro, and Gen-X are prohibited from use in NASP®.
  - 3.3.4. The bow's axle-to-axle length, measured from the center of each axle, must be no shorter than 35.25".
  - 3.3.5. The bow's grip must be in place and unmodified. Changing the shape by removing material or adding material, including tape, is prohibited. The grip may be painted for personalization. However, paint used must be "color only". The use of paint with added texture material or paint that dries with a multi-texture finish (including but not limited to those designed as bed liner material) is disallowed.
  - 3.3.6. Only tied on or heat shrink nock locators may be used. Instructions for tying on a nock locator are available at <a href="https://www.naspschools.org">www.naspschools.org</a> under the "Resources" tab, in the "Information/Learning Center".
    - 3.3.6.1. There may be up to one nock locator above and below the arrow nock.
    - 3.3.6.2. If using two nock locators, the gap between them must be no greater than 1.5 nock widths. The archer must nock the arrow between the 2 nock locators.



If 2 nocking points, the arrow nock must be placed between them.

3.3.6.3. If using one nock locator, the archer must nock the arrow below and touching the nock locator.

- 3.3.6.4. If desired, a tied-on nock locator may be used directly above and against the original shrink tube locator that comes on the bow to maintain its position, as a quick or temporary fix.
- 3.3.6.5. Brass nock locators are prohibited for safety reasons.
- 3.3.7. The bow must be sight and sight-mark free (riser, cable, string).
  - 3.3.7.1. Solid color tape, paint, or "sharpie" to cover marks may be applied to the face of the sight window at a point starting at the top of the bow's grip and running at least 6"up the face of the sight window towards the top limb. Any tape used must be a single piece of tape applied vertically to the face of the sight window only. Single piece die cut solid color stickers that match the shape of the sight window are also permitted. Wrapping tape around the riser is prohibited.
  - 3.3.7.2. Camouflage bows may be used, but the face of the sight window must be covered. As described in 3.3.7.1.



- 3.3.7.3. Any tape, paint or sticker used to cover sight marks must remain throughout the competition.
  - 3.3.7.3.1. Archers and coaches should comply with this rule before their flight time.
  - 3.3.7.3.2. If sight marks are discovered the archer or coach will be asked to cover them.
- 3.3.8. The outside and inside of the sight window must be kept free of any raised edges, such as tape, stickers, or logos.
- 3.3.9. The bow must be free of draw stops or stabilizers.
- 3.3.10. The bowstring and cables may be 'after-market' but of the same approximate length and diameter.
- 3.3.11. The standard cable guard, cable guard slide (black only), wheel, cam, bearings, riser, and limbs must be original (or original factory replacement) and unmodified, other than the few allowances stated within section 3.
- 3.3.12. A bow may have the Morrell Manufacturing draw weight gauge mounted on the riser, for determining turns of limb bolts for draw weight setting.






- 3.3.13. A bow may be personalized by painting, stickers, et cetera, but without sight-marks.
  - 3.3.13.1. Temporarily attaching carabineers or other devices to the bow during any flight is prohibited.
  - 3.3.13.2. Wrapping anything around both limbs to "join them" is disallowed.
- 3.3.14. The standard NASP® flipper rest is the only rest permitted. The rest must be in place. A rest arm that is missing the sleeve or bent is acceptable. The sleeve may be original, absent, or replaced with heat shrink tubing similar to the original rest arm sleeve.

- 3.3.15. The bow's draw weight must remain unchanged throughout the flight after the 1st scored arrow is shot at 10 meters
- 3.3.16. Except for a malfunction, bows must remain downrange of the waiting line once shooting begins.
- 3.3.17. Except for a major malfunction the same bow must be used throughout the competition.
- 3.3.18. A non-compliant bow will be removed from the competition until it is restored to a compliant condition by the head coach. This must be completed before the archer begins or resumes competition.
- 3.3.19. Coaches should be prepared to complete timely repairs if necessary (spare arrow rest, serving material or spare bow). The tournament will remain on schedule.
- 3.4. Arrows: Only the original Easton aluminum 1820 arrows approved for NASP® may be used.
  - 3.4.1. The length of the arrow shaft must be the standard NASP® length.
  - 3.4.2. A readily accessible supply of replacements must be on hand. Once the flight begins all arrows will remain forward of the waiting line unless being replaced.
  - 3.4.3. Arrow nocks must be the Easton N nocks currently used by Easton in the production of the 1820 aluminum Genesis arrows.
  - 3.4.4. Arrow points must be the NASP® standard currently used by Easton in the production of the 1820 aluminum Genesis arrows; glue-in, cone shaped and weighing 60 grains.
  - 3.4.5. Arrow vanes must be 3 soft plastic, 2.5" 3.0" long and between .4" .6" in height and attached to the shaft or wrap\* with a straight offset of approximately 1.5 degrees. Vanes may be of any brand, shape, or cut, but must be within the listed dimensions (New Archery Products NASP® SPEEDFLETCH is also permitted for use).
  - 3.4.6. Archers must be able to identify their personal arrows.
  - 3.4.7. The arrow shaft may be marked, crested, wrapped\*, or taped above the mid-point (towards the nock) for identification. The crest (NASP-Genesis label) must remain visible and readable.
  - 3.4.8. Archers/schools are required to provide their own arrows at national tournaments. Archers/teams are also required to provide their own arrows for the South Carolina State Tournaments.

\*An arrow wrap is a small piece of unweighted self-adhesive vinyl that is wrapped around the rear of the arrow to coat the shaft in a very low weight plastic sleeve.

- 3.5. Accessories: Very few accessories are allowed in NASP®
  - 3.5.1. Archers may wear basic finger tabs (free of metal or rigid plastic), tape, or gloves to protect draw-hand fingers. This includes unmodified "5-finger" gloves like golf and batting gloves. Unmodified golf or batting gloves may also be worn on the bow hand. Finger tabs designed for anything other than finger protection, including markings, are disallowed.
  - 3.5.2. Finger protection devices like the "No Glove" and devices made by other manufactures may be placed on the bowstring, but these must be without locator buttons (also known as kisser buttons) discs or aiming aids. If a two-piece no-glove is used it may be installed with the small and large sections below the nock locator, or as intended, with the small section above and the large section below (the gap between the two pieces must be no greater than 1.5 nock widths, the same as in rule 3.3.6.2.





Not permitted, two bottom pieces.

3.5.3. Heat shrink tubing may be placed on the bowstring to reduce finger strain, but the tubing must cover the entire center serving above and below the nock locator(s).

- 3.5.4. Archers may wear arm guards and chest protectors.
- 3.5.5. Hand towel, resin/chalk bag are permitted.
- 3.5.6. Archers may wear eye patches, glasses, or tape on glasses.
- 3.5.7. Finger or wrist slings are allowed. Chain or cable may not be used as wrist slings.
  - 3.5.7.1. Wrist slings may be attached with a standard factory bolt (one inch or less in length) with a head size not to exceed 3/4" X 1/2" (three quarter inch long, one-half inch wide).



This style bolt is permitted.

- 3.5.7.2. Any yoke, mounts, or brackets used for a wrist sling must be non-rigid (flexible).
- 3.5.7.3. A Leather or rubber "yoke" may be used to attach the sling to the bow.
- 3.5.7.4. Wrist slings may be tied around the riser or through the hole in the riser just below the grip.
- 3.5.7.5. Finger slings are only to be put in place once the 1 whistle command to shoot is provided.
- 3.5.8. Mechanical release aids or devices designed to hold the bow at full draw are prohibited.
- 3.5.9. Archers must be able to draw, hold, and release the bow string on their own.
- 3.5.10. The bow must remain free of any devices designed to dampen vibration.
- 3.5.11. Potential special allowances for physically challenged archers are evaluated on a case-by-case basis. While participation by the challenged archer is important, other competitors must not be negatively impacted. Commonly approved allowances include:
  - 3.5.11.1. Wheelchairs are permitted if needed.
  - 3.5.11.2. In the case of hearing or visually impaired archers, a coach or parent may provide assistance at the shooting line. Prior approval is needed, and a lane official must be alerted before shooting begins.
  - 3.5.11.3. Mouth tabs are permitted for archers whose physical challenges make drawing the bowstring impossible.
  - 3.5.11.4. Archers who use crutches may shoot from a chair or have coach assistance to stand.
- 3.5.12. Emotional support animals will be allowed by NASP® in the spectator area of the event (if permitted by the host facility). Emotional support animals must stay off NASP® ranges. If the animal creates a distraction of any type to the participants or spectators, the handler will be asked to remove the animal from the spectator area and possibly from the facility.

#### 4. Competitive Format

NASP® Tournaments emphasize safety, sportsmanship, and indoor application. If an archer is unable to safely use all equipment and follow range protocols that archer may be removed from the competition

#### 4.1. Range Set-Up:

- 4.1.1. Target butts will be placed directly on the floor (or factory bases) similar to the height of school butts.
- 4.1.2. Target faces will be placed on the target butts so that the bottom edge touches the floor or as close to the floor as possible.
- 4.1.3. Targets faces (paper) will be NASP® 80 cm FITA face with 10 scoring rings.
- 4.1.4. The target line will be approximately 2 yards or meters from the face of the target butts.
- 4.1.5. There will be 10-meter (32' 10") and 15-meter (49' 2") shooting lines.


- 4.1.6. The waiting line will be at least 4-5 yards or meters beyond the 15-meter shooting line.
- 4.1.7. A 'Coach's Alley' will be delineated between the waiting line and spectators. Only Coaches with the appropriate wrist band or tournament credentials are permitted in Coach's alley.
- 4.1.8. Spectator seating will be placed as close as possible behind the waiting line.
- 4.1.9. Shooting lines will support 5-foot-wide shooting lanes accommodating 2 archers per lane, one in the **left** half of the lane, one in the **right** half of the lane.
  - 4.1.9.1. The shooter's label will indicate with "Left" or "Right" which <u>half</u> of the 5' wide shooting lane each archer is assigned.
    - 4.1.9.1.1. Placement of any items or marks on the floor or target as a reference or aiming point is prohibited.
  - 4.1.9.2. Archers are to be at their assigned area 15 minutes prior to their flight times, with their equipment ready.
  - 4.1.9.3. Shooters occupying a lane will be from different schools where possible.
  - 4.1.9.4. Coaches assigned to a group of lanes for their team can move archers within their assigned lanes if needed. But must indicate a lane change on the score cards. Archers must still occupy the same side (L or R) of the lane as was assigned to the team and each lane should still have archers from two different schools.
  - 4.1.9.5. Solo shooters will be combined where possible to promote integrity.
- 4.2. Whistle Signals: NASP® whistle commands will be used to operate the range.
  - 4.2.1. 5+ whistles for an emergency
  - 4.2.2. 2 whistles to 'get bow.'
  - 4.2.3. 1 whistle to 'shoot'
  - 4.2.4. 3 whistles to 'go get arrows.'
- 4.3. Arrow Handling and Movement About the Range: NASP® safety rules must be followed.
  - 4.3.1. Archers must walk when moving about the range.
  - 4.3.2. Archers must have one foot on each side of the shooting line with 'bows on toes' before shooting begins.
  - 4.3.3. While shooting, the archer must straddle the shooting line with the non-target foot behind the back edge of the shooting line. NO PART of the shooting line will be covered by the archer's foot.
  - 4.3.4. Shooter and quiver must remain in each archer's half of the assigned lane when on the shooting line. No part of the archers' body or the quiver may cover, or be past, their lane marks.
    - 4.3.4.1. Crowding across the middle of the lane, or into an adjacent lane, is unsportsmanlike conduct.
    - 4.3.4.2. Crowding is defined as any part of the archer's body or equipment extending past the 30-inch area assigned to the archer.






Archers must remain entirely within their half of the lane.

4.3.4.3. The tournament provided arrow quiver must be centered on the shooting line in front of the archer and within 30-inch area assigned to the archer.







4.3.5. While both archers may approach the target when scoring, only one archer may remain at the targets when arrows are pulled. The other archer must be safely behind the target line waiting their turn to pull arrows.



When pulling arrows, only one archer may be forward of the Target Line. All archers must remain standing.

- 4.3.6. Archers must remain on their feet (standing or squatting) and off their knees when scoring and pulling arrows.
- 4.3.7. Arrow points must be covered with one hand and shafts grasped below the vanes with the other hand when walking with arrows.

#### 4.4. Order of Shooting:

- 4.4.1. The archer must nock, pre-draw, draw and aim in a manner that keeps the arrow pointed safely towards the target throughout the process. (Below the top of the backstop curtain, and away from the floor).
- 4.4.2. Archers will shoot one practice end of 5 arrows and 3 scoring ends of 5 arrows at 10 meters.
- 4.4.3. Archers will shoot one practice end of 5 arrows and 3 scoring ends of 5 arrows at 15 meters.
- 4.4.4. Archers will have 2 minutes to shoot each 5-arrow end.
- 4.4.5. Dropped arrows will be left on the floor and replaced by a range official.
- 4.4.6. An arrow that bounces off the target may be shot again as instructed by range officials. Except for practice ends.
- 4.4.7. Replacement arrows will only be provided for bounce outs on scoring ends. Practice bounce outs will remain as shot.
- 4.4.8. An arrow that crosses the target line is considered a shot arrow.
- 4.4.9. If the archer's draw weight and draw length are not sufficient to perform on par with other archers in the tournament, the archer may be removed. Shot arrows that fail to reach or stick in the target butts are symptomatic of insufficient performance.
- 4.4.10. After shooting the last arrow, the archer must immediately leave the shooting line, rack the bow, and return behind the waiting line. This is NASP®-specific range management protocol.
- 4.4.11. If an archer fails to shoot all 5 arrows, and returns behind the waiting line, the remaining arrows will be scored as zeros
- 4.4.12. Lost vane, arrow rest damage or failure, broken nock if any occur during the release of an arrow and that arrow makes it to the target line and doesn't bounce off the target, it is a shot arrow.

#### 4.5. Coaching:

- 4.5.1. A team is limited to 3 coaches in Coaches Alley during the flight. Individual groups may have 1 coach in Coaches Alley.
  - 4.5.1.1. Any coach in Coaches Alley must have a coach's wrist band or tournament credentials identifying them as the appropriate NASP® coach.
  - 4.5.1.2. At least one coach must be immediately available and located with his or her team lanes while the team is shooting in case they are needed. Coaches must display positive sportsmanship while in this alley.

- 4.5.2. Coaches of special needs archers may be allowed (with prior approval of range officials) to stand with the archer on the shooting line. However, they must do so safely and without distracting the other archers.
- 4.5.3. Coaches must withhold coaching and communication with their archer while the archer is on the shooting line. Such communication may only take place when the archer is up range of the waiting line.

#### 5. **Scoring:**

- 5.1. Only archers and tournament officials will be allowed downrange of the waiting line.
- 5.2. All arrows should be scored before any arrow or the target's face is touched.
  - 5.2.1. Moving the target face to affect an arrow's score is a violation of 5.2.
  - 5.2.2. Moving or pushing an arrow into the target face to affect an arrow's score violates 5.2.
- 5.3. Beginning in the center of the target, scoring rings are 10, 9, 8, 7, 6, 5, 4, 3, 2, & 1.
  - 5.3.1. An arrow **shaft** touching a scoring ring line is awarded the higher point value. In the picture below the gold arrow is scored a 10 because the shaft touches the line. The black arrow is a 9 because the shaft does not touch the scoring line, only the hole made by the shaft touches.



The blue shaft is a "9". The gold shaft is a "10".

- 5.3.2. An arrow outside all scoring rings is awarded '0' points.
- 5.3.3. If the target face has been shot enough that the scoring ring cannot be determined, even by the lane official, the target face should be changed.



# This target face should be changed.

- 5.3.4. The 'X' ring in the center of the 10 is simply scored as a 10.
- 5.3.5. An arrow that 'robin-hoods' (sticks in the back of another arrow) receives the value of the arrow in the target.
- 5.3.6. An arrow that deflects off another arrow and sticks in the target is scored where it sticks.
- 5.3.7. An arrow that deflects off another arrow and fails to stick in the target is treated as a bounce out.
- 5.3.8. An arrow that skips off the floor and imbeds in the target is scored where it sticks.
- 5.3.9. An arrow that skips off the floor and bounces off the target is treated as a bounce out.
- 5.3.10. An arrow that sticks in the target, but falls completely out as shooting continues, is treated as a bounce-out and a replacement arrow may be shot.
- 5.4. Scannable (bubble-type) scorecards will be used. Archers should practice with this type of scorecard before coming to the tournament. CLICK HERE for a practice scorecard.

- 5.5. Both archers' scorecards will be on the same score board.
  - 5.5.1.1. The score board will be placed on the target line, anywhere within the archers' lane.
- 5.6. Both archers will walk to the target in their lane to record arrow scores.
  - 5.6.1. One or both archers may approach the target face to score arrows.
  - 5.6.2. **OFFICIAL SCORING PROTOCOL:** One archer will CALL and BUBBLE the other archer's arrows.
    - 5.6.2.1. The scorecard has a "Check-Box" to the right of each 5-arrow end.
      - 5.6.2.1.1. The archer should check this box indicating he or she has examined each 5-arrow end to make sure the score has been correctly entered.
      - 5.6.2.1.2. Also check to assure that ALL ARROW VALUES are bubbled.
  - 5.6.3. Then the archers will reverse roles.
  - 5.6.4. If archers cannot agree on an arrow's score, a range official must be asked for the final decision.
  - 5.6.5. Only range officials may have erasers on the range. If the archer needs a score erased, the official will perform the task. The lane official may document such action on the back of the scorecard.
  - 5.6.6. After both archers are satisfied that arrow values have been accurately recorded, scores are considered final.
  - 5.6.7. Once scores are final arrows may be pulled in accordance with rule 4.3.6.
  - 5.6.8. At the conclusion of the flight both archers must sign the scorecard.
    - 5.6.8.1. If an archer fails to sign his/her scorecard, the scorecard will be considered approved and final.
    - 5.6.8.2. The archer represented by the unsigned scorecard will not be disgualified for neglecting to sign.
- 5.7. Scorecard deficiencies may be found in the scoring room:
  - 5.7.1. Scorecard has more than one value on a scoring line. The higher value will be erased.
  - 5.7.2. Scorecard has more than one value on a scoring line but there is a blank line among the 5 scoring lines. One of the double values will be moved to the blank line.
  - 5.7.3. If a scoring line is blank. Except in 5.7.2 above, the blank line will be scored zero.
- 5.8. An archer's score may only be counted for a single team. The score will also be used to determine the archer's individual placement.
- 5.9. Range officials will gather signed scorecards after each flight at the target. At the South Carolina State Archery Tournament archers will reface their bullseye target after turning in their score card.
- 5.10. Disqualification may occur if an archer takes the scorecard up-range of the 10-meter shooting line or to the coach or other unofficial person(s).
- 5.11. If an archer observes another recording a false score, a range official **must** be alerted.
- 5.12. Summation of the team's highest 12 individual scores, with at least 4 of both genders, will comprise the team score. For single gender schools, all 12 individual scores will be from a single gender.

#### 6. Ties Breakers

#### 6.1. Individual Ties:

- 6.1.1. First by the computer comparing the total score, then # of 10's, 9's, 8's, and so on.
- 6.1.2. If ties remain, only those individuals tied for overall female and overall male archers will shoot-off to break the ties (this includes ties for overall runner-up). All other ties will remain and will receive duplicate awards.
- 6.1.3. Overall and runner-up female and male individual ties will be broken with a shoot-off that will take place prior to the awards ceremony. KEEP YOUR BOW NEAR BY! Archers absent for tie breaking will be awarded the lower rank.
- 6.1.4. The shoot-off will consist of:
  - 6.1.4.1. A 5-arrow warm-up end at 15 meters.
  - 6.1.4.2. Then a 5-arrow scoring end at 15 meters.
  - 6.1.4.3. If the tie persists, a single arrow shot from 15 meters, closest to the middle of the target's center will break the tie.

#### 6.2. Team Ties:

- 6.2.1. Team ties, if they occur, will be broken.
- 6.2.2. First by the computer comparing the total score, then # of 10's, 9's, 8's, and so on.
- 6.2.3. If necessary tied teams will select one male and one female archer from their teams.

- 6.2.3.1. These two archers from each team will shoot a 5-arrow warm-up end at 15 meters and then a 5-arrow scoring end at 15 meters.
- 6.2.3.2. Combined scores of both male and female team members will be compared to break the tie.
- 6.2.3.3. If the tie persists both the male and female archers from each team will shoot a single arrow at the same target. The arrow closest to the center of the target will win the tie.
- 7. **Dress Code:** NASP® tournaments are an extension of the in-school educational experience.
  - 7.1. It is important that students remain safe and comfortable. Therefore, all student archers must wear close-toed shoes. (Bare feet and sandals are disallowed) Clog style Crocs are considered closed toed shoes.
  - 7.2. All coaches should make sure their student archers adhere to their school's dress code at the tournament except for the total ban of open-toed shoes above in 7.1.
    - 7.2.1. It is the coaches and archers' responsibility to keep everything out of the path of the bow string. Loose clothing, hair, jewelry (including facial jewelry) may pose a risk to the archer and those around them.
  - 7.3. Use of personal music playing devices, ear buds and headphones are prohibited on the range.
    - 7.3.1. Ear plugs to block distractions are permitted if the archer remains able to hear and follow range commands.
    - 7.3.2. Ear plugs must be free of any strings or wires.
  - 7.4. Archers' cell phones must be silenced during their competitive flight. Also, all communication via the phone must be suspended during their flight.
- 8. **Sportsmanship:** Archers, coaches, volunteers, and spectators are expected to respect others. Acts of unsportsmanlike conduct will result in disqualification and or removal from the event. NASP® officials and tournament directors have the right to make on site determination of any situation not covered by these rules. NASP® officials' decisions are final.

The following are a few *examples* of unsportsmanlike conduct:

- 8.1. Purposefully disturbing or distracting another archer with excessive touching or talking.
- 8.2. Failure to follow lane official direction.
- 8.3. Physical or verbal abuse of any person at the event.
- 8.4. Attempts to cheat include:
  - 8.4.1. Using disallowed equipment.
  - 8.4.2. Improper call-out of arrow value.
  - 8.4.3. Improper bubbling of arrow value.
  - 8.4.4. Erasure of anything on the scorecard. Only lane officials may use erasers.
- 8.5. Behavior considered disruptive, unsafe, offensive, or otherwise inappropriate may result in disqualification and/or expulsion of the archer, coach, and observers. Examples include:
  - 8.5.1. Intentional or repeated bumping of another archer or archer's bow.
  - 8.5.2. Encroaching beyond the archer's assigned half of the 30" in the shooting lane.
  - 8.5.3. Ignoring the L vs. R assignment in the shooting lane.
  - 8.5.4. The use of Vulgar or otherwise offensive language, or on shirts or banners.
- 8.6. The use or possession of drones or other flying devices is prohibited at all NASP® events. Rare use may be granted to select media outlets through advanced application to NASP® officials.

#### 9. Protest Procedure

- 9.1. Coaches may visit the scoring area following the conclusion of each flight.
- 9.2. Only the officially registered coach of the team or individual may register a protest.
- 9.3. The scoring area team leader must receive any protest prior to the start of the awards ceremony.
- 9.4. Protests may concern an archer or team score or equipment compliance.
- 9.5. Video or other photographic evidence regarding the protest will not be considered.
- 9.6. Rule clarification or suggestions may be provided by going to "Contact" at: www.naspschools.org

- 10. **Individual Scholarship Shoot-Off:** The Scholarship shoot-off takes place prior to the awards at the Open Championship tournament June 8, 2024. The coaches of qualifying archers will be notified via email.
  - 10.1. The combined over-all top 5 male and top 5 female archers (including ties) from Eastern and Western nationals qualify.
  - 10.2. Each will shoot a practice end of 5 arrows at 15 meters.
  - 10.3. Each will shoot a 5-arrow scoring end at 15 meters.
  - 10.4. Scholarship award levels will be based upon the order of elimination among these contestants.
  - 10.5.2024 Scholarship information will be posted at www.naspschools.org under events.
  - 10.6. For South Carolina State championship Seniors must be present during the awards ceremony to win any drawn scholarships.

#### 11. National level awards:

- 11.1. One team trophy will be awarded to the 1st, 2nd, and 3rd place teams in each of 3 divisions.
- 11.2. Each 1st through 3rd place teams' members + up to 6 coaches will also receive a medal. \*\*Only 1st place teams at the South Carolina State Championship will receive a team medallion and up to 3 coaches to total 24 medallions\*\*
- 11.3. Plaques, and medals will be awarded to 1st 5th place individual male & female archers in the elementary, middle & high school divisions. Individuals tied for 1st through 5th place will receive duplicate awards.
- 11.4. Individual male and female champions in each division will be awarded a Genesis Bow.
- 11.5. Tournament Overall and Runner-Up Champion male and female archers will also be recognized.
- 11.6. Additional prizes may be awarded to teams and individuals as they are available.
- 12. **NASP® All-American Academic Team:** The final scores from the Eastern and Western NASP® National will be combined. The top 24 scoring archers in each division from those combined scores, who are registered with NASP® as Academic Archers, will be named to the *NASP® All-American Academic Team*".
  - 12.1. Academic Archers are registered by their teacher according to criteria provided on the NASP® website. Academic Archers must be registered before Midnight Eastern Time, April 1 each year.
  - 12.2. The Academic Archer indicator box must be checked on the National Tournament registration, for All-Academic Team eligibility. **We assign this responsibility of cross checking the archer's AA status to the teacher or coach.**